The Inside View

Department of Radiology



Dear All,

A Message from Jonny

The Israel Radiological Association recently held an "Israel Meets

Harvard" gathering as part of its annual meeting on the shores of the Gulf of Agaba in Eilat. Former BIDMC Abdominal Imaging Fellow Jacob Sosna, MD, chair of Radiology at Hadassah Medical Center in Jerusalem, is their current president and hosted several of his local colleagues. Jacob is just one example of the many BIDMC alumni who have returned to Israel and distinguished themselves on the country's national stage. Other BIDMC connections at this year's meeting included Lior Copel, Nadia Kaplan, Eyal Morag, Ziv Neeman, Nahum Goldberg, Liat Appelbaum and Ahuva Engel, and our local

Litmanovitch trained. Our exchange programs with Israeli institutions go back many years and include the Paulin-Simon Exchange program that funds BIDMC radiologists to visit and teach at Rambam. Our most recent exchange program with our Israeli colleagues highlighted the tremendous contributions that so many of our international faculty members have made in shaping this department. The statistics relating to these outstanding physicians speak for themselves. Many distinguished Europeans, including more than 35 Irish fellows, along with Felix

Fleischner, Sam Robbins, Igor Laufer, Bettina Siewert, Sven Paulin, Vassili Raptopoulos, Paul Finn, Alex Bankier, Colin McArdle, Phil Costello, George Hartnell, Niall McEniff, David Brophy,

Mary Keogan, Michelle McNicholas, Elvira Lang, Ivan Pedrosa, Colm McMahon, Darren

Boston colleagues Giles Boland and Jim Brink. We also have a strong connection and formal

affiliation with Rambam Medical Center in Haifa, where both Olga Brook and Diana

Brennan and Koenraad Mortele, are part of our community. From farther afield, we include Brian Leeming, Hiroto Hatabu, Mizuki Nishino, Dmitri Rabkin, Olga Brook, Diana Litmanovitch and Ducksoo Kim, and many, many others to whom I apologize for omitting. Of course I am somewhat biased and will mention several from the tip of Africa, including Morris Simon, Gillian Lieberman, Barry Sacks, Haldon Bryer, Lawrence Leigh, Fourie Bezuidenhout and Norm Joffe. And from every corner of this globe, we continue to attract outstanding international physicians to both our training programs and faculty practice.

Why is this? When examining a terrific and sustained legacy, it often helps to look back at one's origins: Beth Israel Hospital was created in 1916 to welcome and to serve the needs of

the growing number of Eastern European emigrants and refugees. I know of few similar institutions where the diversity of patients, faculty, staff and trainees is so broad, and we truly pride ourselves on having the opportunity to work in such a culturally inclusive environment each day. Sincerely, **Jonny**

Chairman, Department of Radiology, BIDMC Melvin E. Clouse Professor of Radiology, HMS

Radiology in the News The Worcester Business Journal published an article yesterday about how a team of our BIDMC radiologists is rapidly growing a Harrington HealthCare System lung cancer screening

program. Read the story here.

Jonathan B. Kruskal, MD, PhD, FACR

Help Support BIDMC in U.S. News & World Report's Best Hospitals Rankings

Reminder to physicians: In order to guarantee your participation in the 2020 U.S. News and

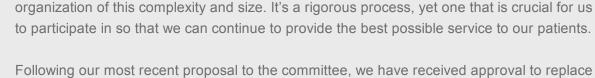
by tomorrow, Nov. 1. If you are not yet a Doximity member, please consider registering at <u>doximity.com</u> today. Boosting physician participation in the survey will help us ensure our rankings truly reflect the extraordinary, compassionate care we provide here at BIDMC. Let your voice be heard!

World Report Best Hospitals survey, you must have a registered Doximity account

Each year, the medical center convenes a resource allocation process where all capital expenditures are presented for funding. For those of you who don't know, this committee looks at strategic priorities, volume, technology, equipment age, service records and more to

plan, general clinical, infrastructure, Lexington, perioperative, procedural, and strategic commitments. As you can imagine, there are many valid competing priorities in an

and upgrade several machines and systems across our sections and sites, including a(n):



• 3D mammography unit replacement, Lexington

· IR system replacement, West Campus, Room A • Nuclear SPECT-CT replacement, East Campus PACS monitor and workstation replacement

Two 3D mammography unit replacements, Shapiro

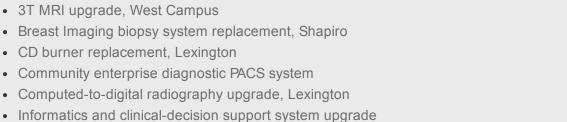
Radiographic room replacement, SCC2 Orthopedics, Shapiro

ensure the hospital's capital dollars are spent

Our chair, Jonny Kruskal, MD, PhD, FACR, oversees the imaging committee, while other committees include administration, business

where they are needed most.

Capital Equipment Update



Neurorad Fellowship Announcement Many of you know that after thoughtful planning, Yu-Ming Chang, MD,

excellent radiologist and a proud example of the kind of neuroradiologist our training program can produce.

• Two ultrasound unit replacements

be succeeded by Mary Tenenbaum, MD.

On Oct. 21, Mary became our de facto program director. Yu-Ming will continue to sign legal forms and documents until the BIDMC GMEC and then the ACGME officially approves the change. Please send all other program requests to Mary.

leadership and ability to continue to develop and expand the program for our fellows.

Yu-Ming expresses his gratitude for having been the head of the Neuroradiology Fellowship Program and has full confidence in Mary's

The Research Roundup

Review Board.

either an MD or MD/PhD.

Mary was a BIDMC fellow herself and since many of us have had a chance to work with her over the last few months, we know she is an

Welcome, Stephanie Waldman! Stephanie joined our MRI Research team in June. As a clinical research assistant for the Director of MRI Research, David Alsop, MD, and MRI Research Program Manager, Meaghan Strob, Stephanie will maintain regulatory documents for MRI research and be responsible for the screening, recruiting and consenting of MRI research study

and much more. For those in the field, here are a few useful links you might like to bookmark: • Research and Academic Forms • Resources for Principal Investigators

are Sarah Schroeppel Debacker, MD, who leads our Mass Vein Care practice with a clinical focus in biliary and venous

of CT with a clinical focus in women's health and CT-guided interventions; and Julie Birch, MD, whose clinical

percent.

interventions; Olga R. Brook, MD, director

interests include venous insufficiency and

Footnotes Nov. 15. For more information and resources, visit the Portal.

consideration, please email a brief description, including medium/materials used, and a .jpeg or .png of your work to RadiologyNews@bidmc.harvard.edu. Thanks for reading The Inside View!



varicose veins, uterine fibroid embolization, and pelvic congestion syndrome. Our IR section

On a personal note, Stephanie is passionate about music and in her free time, she enjoys

Calling all artists! We are reinvigorating our art display in the third-floor Rosenberg "Gallery" room with original photographs, paintings and drawings. These pieces would be displayed as part of a rotating art schedule. If you would like to submit your work for

Produced biweekly by

Share your ideas and feedback with: RadiologyNews@bidmc.harvard.edu

the BIDMC Department of Radiology One Deaconess Road Boston, MA | 02215

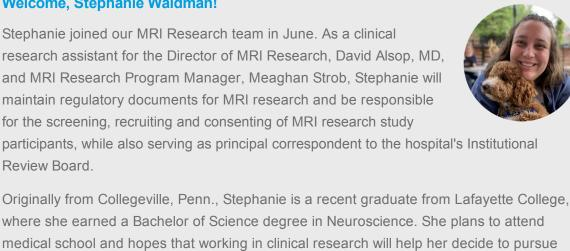
playing the guitar, wandering around Boston, and playing with her dog, Harley. **Did You Know?** The Portal contains a wealth of information for busy researchers, including printable forms, FAQs, examples of successful grant applications, guidelines for onboarding research fellows

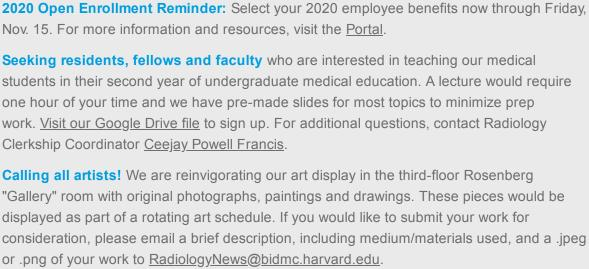
faculty pause for a photo during a break between procedures on West Campus. Pictured from left to right

Seeking residents, fellows and faculty who are interested in teaching our medical students in their second year of undergraduate medical education. A lecture would require one hour of your time and we have pre-made slides for most topics to minimize prep work. Visit our Google Drive file to sign up. For additional questions, contact Radiology Clerkship Coordinator Ceejay Powell Francis.

Beth Israel Deaconess Medical Center







HARVARD MEDICAL SCHOOL TEACHING HOSPITAL

